# MIC Series 612 Thermal Camera

www.boschsecurity.com













- ► User-switchable (single) or simultaneous (dual) thermal/optical video output
- ➤ Two thermal imager options: standard resolution with 35 mm (includes on-screen temperature display with alarm) or high resolution with 50 mm lens.
- ► Human detection range up to 1500 m (almost twice the range of previous MIC thermal models)
- Video and control over IP when powered by MIC IP Power Supply (sold separately)
- Robust design rated to an industry-leading IP68/ NEMA 6P/IK10

The MIC Series 612 camera has been designed to offer an extremely reliable, robust, and high-quality surveillance solution for security applications that demand the very best performance. Precision engineered to exacting standards, the camera offers the most ruggedized dual optical/thermal image capture solution available on the market today. When powered by a MIC IP Power Supply, the MIC camera becomes an IP-enabled device with extra features such as Intelligent Video Analysis (IVA), and the ability to record video on a network-attached RAID iSCSI storage device or locally on a user-supplied SD or SDHC card (32 GB maximum). The optional "hybrid" operation provides video and control of the MIC camera over both analog (Bilinx over coax) and IP connections simultaneously. For more information, see the MIC Series IP Power Supply datasheet on the online Product Catalog at boschsecurity.com.

### **System overview**

# High-performance camera with simultaneous thermal/optical video output

Image control and quality are integral aspects of any PTZ camera, and the MIC612 delivers. A high-quality day/night camera core with 36x optical zoom lens and a full 12x digital zoom, and a high-performance, uncooled thermal imaging core sit side-by-side within the housing. Each MIC612 has two video outputs - one for the optical camera, and one that is user-switchable between the optical camera and the thermal imager. The optical camera provides 550 TVL of horizontal resolution for outstanding clarity and image detail, and incorporates Wide Dynamic Range (WDR) that dramatically improves the dynamic range by 128 times and results in clear image reproduction in extreme high-contrast environments. Features of AutoScaling (proportional zoom) and AutoPivot (automatically rotates and flips the camera) ensure optimal control. Day/night capabilities and outstanding sensitivity make the MIC612 an exceptional performer in all lighting conditions. In low light, the optical camera automatically switches from color to monochrome by

removing the IR filter to boost sensitivity, while maintaining superior image quality. For operation in the darkest conditions, the SensUp control feature automatically reduces the shutter speed to as little as one second. This increases sensitivity by more than 50 times. In addition to low light applications, the optical camera is also an exceptional performer when viewing under a sodium vapor lamp (for example, a street lamp or tunnel lamp) which normally gives a yellowish tint to images. The camera automatically compensates and restores objects to their original color.

The thermal imager has user-selectable color options including White Hot, Black Hot, and many others, and built-in sun protection that allows the camera to self-heal if pointed directly at the sun. Standard-resolution models include a user-selectable on-screen temperature display (spot meter) feature. These models allow users to set high or low thermal temperature limits and then to use the measured temperature value from the spot meter to trigger alarm functions based on those limits.


### **Examples of optical and thermal modes**














Optical image / Thermal image, White Hot mode; (middle) Black Hot / Sepia; (bottom) Globow / Rainbow

### Robust design rated to an industry-leading IP68/ NEMA 6P

Subjected and certified to rigorous dust and immersion tests (IP68 and NEMA 6P), MIC Series cameras are perfectly suited for installation in even the most unforgiving environments. Reliable 'O' ring seals completely protect the internal components from the external environment, meaning that there is no need to pressurize the camera. To guarantee the seal, the factory subjects each MIC camera to a 100% leak test before shipping. In addition, the cameras' aluminum construction is protected from corrosion by

two different processes: first, the cameras receive a coating of Alodine 5200, a chromate-free conversion coating of aluminum that is used in the aerospace and defense industries where a protective layer is required to improve corrosion resistance. Second, they receive a robust, powder coat layer of paint.

### **Functions**

### **Multi-protocol operation**

The MIC612 incorporates Bosch's standard controller interface supporting familiar on-screen menus and multiple protocols, including Bosch "Biphase (OSRD)," "Bilinx," and Pelco "P" and "D." This makes it simple to integrate and use the camera within systems that already use Bosch AutoDome cameras and systems.

### **High performance PTZ operations**

Brushless motor technology ensures ultra-reliable operation with full 360° continuous rotation pan for exceptional viewing capability. The camera supports 99 pre-positions and two styles of Guard Tours: Preset and Record/Playback. The preset tour has capability for up to 99 pre-positions with a configurable dwell time between pre-positions, and can be customized as to the order and frequency each preset is visited. The camera also provides support for two recorded tours, which have a combined duration of 15 minutes of movements. These are recorded macros of an operator's movements, including pan, tilt, and zoom activities, and can be played back in a continuous manner.

# Superior privacy masking and Image Stabilization

The MIC612 has 24 individual privacy masks, with up to eight displayed in the same scene. Unlike conventional privacy masks, these can be programmed with three, four, or even five corners each to cover more complex shapes. Each mask changes size and shape smoothly and quickly, ensuring that the covered object cannot be seen. Each mask can appear in black, white, or blurred. Blurred is useful when privacy is an issue, but determining the presence of motion is still required.

As PTZ cameras continue to increase their optical zoom capabilities, image stabilization becomes critical to eliminate movement caused by unstable camera mounts. A mere quarter-inch of movement of the camera mount can shift the field of view by more than 6 m (20 feet) when the camera is zoomed to a high value. This can render images unusable. Image stabilization algorithms in the optical camera reduce camera shake in both the vertical and horizontal axis, resulting in exceptional image clarity (pixel displacement up to +/- 10% for frequencies up to 10 Hz) without reducing camera sensitivity.

### Easy installation and servicing

The MIC612 is compatible with all MIC Series brackets and control equipment for easy installation, integration, and operation. These brackets, as well as connection cables and power supply units for the

camera, are sold separately. The camera can be installed upright or inverted. No matter the installation position, the camera will operate faultlessly. Bosch's Configuration Tool for Imaging Devices (CTFID) allows users to control the PTZ, change camera settings, and update firmware from remote locations without need for additional wiring. The camera has advanced built-in diagnostics to simplify service and minimize downtime. Using the Onscreen Display (OSD), a technician can quickly and easily check critical parameters (such as internal temperature) to verify that the camera is functioning within acceptable operating limits.

## Integrated long-life silicone wiper

Thanks to its integrated wiper, the MIC612 is able to capture the highest possible quality image regardless of the weather.

### Certifications and approvals

| Electromagnetic<br>Compatibility (EMC) | Complies with FCC part 15, ICES-003, and CE regulations including EN 50130-4: 2011, EN 55022: 2010, EN 50121-4: 2006, EN 61000-3-2:2006 + A2:2009, EN 61000-3-3:2008 |
|--|--|
| Safety                                 | Complies with CE regulations, UL, EN, and IEC standards 60950-1:2006 / A11:2009 = A1:2010 + A12:2011   |
| Ingress Protection<br>Rating/Standard  | IP68, NEMA 6P  |
| IK Code                                | IK10   |

### Installation/configuration notes

The table below identifies the resolution and the thermal frame rate for the various model mixes of MIC612.

| Model     | Resolution | Frame Rate                  |
|-----------|------------|-----------------------------|
| MIC612TI- | Standard   | 7.5Hz (NTSC)<br>8.3Hz (PAL) |
| MIC612TF- | Standard   | 25Hz (PAL)<br>30Hz (NTSC)   |
| MIC612HI- | High       | 7.5Hz (NTSC)<br>8.3Hz (PAL) |
| MIC612HF- | High       | 25Hz (PAL)<br>30Hz (NTSC)   |

# i

### **Notice**

Models of 25 Hz or 30 Hz require specific export licenses--one license per customer--arranged prior to the camera being built. MIC612TF- models require an export license from the U.S. Department of Commerce. MIC612HF- models require an export license from the U.S. Department of State. For more information, contact your local Bosch Security Systems Customer Service Center.

### **Technical specifications**

# Optical Camera Core, 36x Day/Night

| Optical Camera Core, 36x Day/Night   |  |                       |
|--|--|-----------------------|
| Imager   | ¼ intype EXview HAD CO                                 | CD (progressive scan) |
| Resolution/<br>Effective<br>Picture Elements   | PAL: Approximately 440,<br>NTSC: Approximately 380     |                       |
| Lens   | 36x Zoom (3.4 mm to 12)<br>F1.6 to F4.5                | 2.4 mm)               |
| Zoom Movement<br>Speed   | 4.0 seconds (optical Wide<br>6.2 seconds (optical wide |                       |
| Focus  | Automatic with manual ov                               | erride                |
| Iris   | Automatic with manual ov                               | erride                |
| Field of View<br>(FOV)   | 1.7° to 57.8°  |                       |
| Video Output   | 1.0 Vp-p, 75 Ohm                                       |                       |
| Gain Control   | Auto/Manual/Max.<br>(-3 dB to +28 dB, 2 dB ste         | eps)                  |
| Aperture<br>Correction   | Horizontal and vertical                                |                       |
| Digital Zoom   | 12x  |                       |
| Horizontal<br>Resolution   | 550 TVL (NTSC, PAL) typ                                | ical                  |
| Sensitivity 1  | 30 IRE   | 50 IRE                |
| Day Mode   |  |                       |
| SensUp Off   | 0.66 lux   | 1.4 lux               |
| SensUp On<br>(NTSC: 1/4s,<br>15X;<br>PAL 1/3s,<br>16.7X)                                   | 0.04 lux   | 0.1 lux               |
| Night Mode   |  |                       |
| SensUp Off   | 0.104 lux  | 0.209 lux             |
| SensUp On<br>(NTSC: 1/4s,<br>15X;<br>PAL 1/3s,<br>16.7X)                                   | 0.0052 lux   | 0.0103 lux            |
| Filter   | Automatic IR cut filter                                |                       |
| Electronic<br>Shutter Speed  | 1/1 to 1/10,000 seconds (22 steps)                     |                       |
| Wide Dynamic<br>Range (WDR)  | 92 dB (50 dB with WDR C                                | Off)                  |
| Signal-to-Noise<br>Ratio (SNR)   | >50 dB   |                       |
| White Balance  | 2000 K to 10,000 K                                     |                       |
| 1 Unless otherwise stated, test conditions are: F1.6; shutter = NTSC 1/60s, PAL 1/50s; max |  |                       |

<sup>1</sup> Unless otherwise stated, test conditions are: F1.6; shutter = NTSC 1/60s, PAL 1/50s; max AGC

# Thermal Camera Core, Standard Resolution (35 mm)

| Imager  | Focal Plane Array (FPA<br>Vanadium Oxide micro<br>selectable on-screen to<br>(spot meter) and alarn<br>- 7.5 Hz NTSC, 8.3 Hz<br>- 30 Hz NTSC, 25 Hz P<br>required. | bolometer with user-<br>emperature display<br>n<br>PAL |
|---|--|--|
| Resolution/Effective<br>Picture Elements            | PAL: 320 x 256<br>NTSC: 320 x 240  |  |
| Lens  | 35 mm (F1.2)   |  |
| Field of View (FOV)                                 | 13° x 10°  |  |
| Spectral Response                                   | 7.5 to 13.5 μm   |  |
| Thermal Sensitivity (NEDT)                          | <50mk f/1.0  |  |
| Digital Zoom  | 2x, 4x   |  |
| Focus   | Factory-set at infinity f  | ocus   |
| Performance Range                                   | Human 1.8 x 0.5 m<br>(5.9 x 1.6 ft)  | Object 2.3 x 2.3 m<br>(7.5 x 7.5 ft)                   |
| Detection   | 800 m (2625 ft)  | 2250 m (7382 ft)                                       |
| Recognition   | 200 m (656 ft)   | 590 m (1936 ft)  |
| Identification                                      | 105 m (344 ft)   | 290 m (951 ft)   |
| User-selectable<br>AGC Modes                        | Outdoor (default mode) Indoor Low Contrast  White Hot (default mode) Black Hot Fusion Rainbow Globow Ironbow 1 Ironbow 2 Sepia Color 1 Color 2 IceFire Rain        |  |
| User-selectable<br>Thermal Modes<br>(Color Options) |  |  |

# Thermal Camera Core, High Resolution (50 mm)

| lmager                                   | Focal Plane Array (FPA), un-cooled Vanadium<br>Oxide microbolometer<br>- 7.5 Hz NTSC, 8.3 Hz PAL<br>- 30 Hz NTSC, 25 Hz PAL; US export license<br>required. |
|--|---|
| Resolution/Effective<br>Picture Elements | PAL: 640 x 512<br>NTSC: 640 × 480   |
| Lens                                     | 50 mm (F1.2)  |
| Field of View (FOV)                      | 12.4° x 9.9°  |
| Spectral Response                        | 7.5 to 13.5 μm  |
| Thermal Sensitivity (NEDT)               | <50mk f/1.0   |

| Digital Zoom  | 2x, 4x  |                                      |
|---|---|--------------------------------------|
| Focus   | Factory-set at infinity fo  | cus                                  |
| Performance Range                                   | Human 1.8 x 0.5 m<br>(5.9 x 1.6 ft)   | Object 2.3 x 2.3 m<br>(7.5 x 7.5 ft) |
| Detection   | 1500 m (4921 ft)  | 3900 m (12,795 ft)                   |
| Recognition   | 380 m (1247 ft)   | 1060 m (3478 ft)                     |
| Identification                                      | 190 m (623 ft)  | 540 m (1772 ft)                      |
| User-selectable<br>AGC Modes                        | Outdoor (default mode)<br>Indoor<br>Low Contrast  |                                      |
| User-selectable<br>Thermal Modes<br>(Color Options) | White Hot (default mode<br>Black Hot<br>Fusion<br>Rainbow<br>Globow<br>Ironbow 1<br>Ironbow 2<br>Sepia<br>Color 1<br>Color 2<br>IceFire<br>Rain<br>RedHot<br>GreenHot | ÷)                                   |

# Mechanical

| Drive Unit                         | Brushless integral pan/tilt motor drive   |
|------------------------------------|---|
| Pan Range                          | 360° continuous rotation  |
| Tilt Angle                         | 180°  |
| Tilt Range                         | -58° to +90°  |
| Variable Speed                     | Pan: 0.2° to 72° per second (variable)<br>Tilt: 0.2° to 90° per second (variable) |
| Pre-Position Speed                 | 120°/second   |
| Preset Accuracy                    | ±0.30° (typical)  |
| Proportional Pan / Tilt to<br>Zoom | Yes   |
| Audible Noise                      | <66dB   |

# **Electrical**

| Input Voltage (dual source) | 18 VAC, ±10%, 50/60 Hz                            |
|-----------------------------|---|
| Power Consumption           | Camera: 20.5 VA<br>Heater: 8.5 VA<br>Total: 29 VA |
| Input Current               | Camera: 1.1 A<br>Heater: 0.5 A                    |

# Miscellaneous

| Sectors / Titling | 16 independent sectors, each with 20-character title |
|-------------------|--|
| Privacy Masking   | 24 individually-configurable privacy masks           |

| Prepositions                | 99, each with 20-character title  |
|-----------------------------|---|
| Guard Tours                 | Recorded Tours - two (2), total duration 15 minutes Preset Tours - one (1), consisting of up to 99 scenes, consecutively, and one (1) customized up to 99 scenes            |
| Camera Setup /<br>Control   | RS-485, Bilinx (coax)   |
| Communications<br>Protocols | Bosch (Bilinx, OSRD), Pelco D/P<br>Bosch OSRD requires use of converter device<br>(MIC-BP3 or MIC-BP4, sold separately).<br>(Bicom/Bilinx support on visible channel only.) |
| Washer Drive                | Optional washer kit (MIC-WKT Kit used with the appropriate HAC-WAS washer pump)   |
| Supported<br>Languages      | English, Czech*, Dutch, French, German, Italian, Portuguese, Russian*, Spanish 'Available with separate language upload   |

# **User Connections**

| Power                  | Via composite cable (sold separately)   |
|------------------------|---|
| Control Data           | RS-485 (Twisted pair; Simplex, half and full<br>duplex operation via composite cable)<br>Biphase ±<br>(Optional; requires MIC Biphase module with<br>external power supply.)            |
| Video                  | Dual coaxial via composite cable (sold separately) (Optical and optical/thermal cameras selectable.)  |
| Alarm Inputs           | One (1) tamper input (eight (8) additional inputs possible with optional alarm card)  |
| Relay Outputs          | Two (2) relay outputs and washer relay output only with optional alarm card   |
| Alarm<br>Communication | Tamper switch (ground connection)   |
| Software               | CTFID software allows direct connection to a USB-<br>equipped PC via the MIC Series PSU over a full<br>duplex to provide access to all camera functions<br>and useful diagnostic tools. |

# **Environmental**

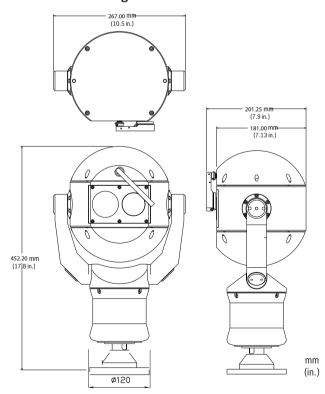
| Ingress Protection<br>Rating/Standard | IP68/NEMA 6P  |
|---------------------------------------|---|
| Operating Temperature (with heater)   | -40 °C to +60 °C (-40 °F to +140 °F)  |
| Cold Start-up<br>Temperature          | -40 °C (-40 °F)<br>(Requires 30-minute warm-up prior to PTZ operations.)  |
| Storage Temperature                   | -40 °C to +70 °C (-40 °F to +158 °F)  |
| Humidity                              | 0-100%  |
| Wind Load<br>(Estimated)              | 240 kph (150 mph) (sustained)<br>Camera: 517 N (116 lbf)<br>Wall Mount: 130 N (29 lbf)<br>Effective Projected Area (EPA): |

|           | Camera: $0.192 \text{ m}^2 / 2.06 \text{ ft}^2$<br>Wall Mount: $0.0483 \text{ m}^2 / 0.52 \text{ ft}^2$ |
|-----------|---|
| Vibration | IEC 60068-2-6, Test Fc: Vibration (operational), 10m/s² (1.0g)  |
| Shock     | IEC 60068-2-27, Test Ea: Shock, 30g   |
| IK Code   | IK10  |

# Construction

| Dimensions<br>(W x H x D) | 267 mm x 452 mm x 201 mm<br>(10.5 in. x 17.8 in. X 7.9 in.)                        |
|---------------------------|--|
| Weight                    | 10.66 kg (23.50 lb) (including 4-in. pitch circle diameter (PCD) base)             |
| Viewing Window            | Tempered flat glass (optical) and germanium covering (thermal)                     |
| Construction<br>Material  | Machined aluminum  |
| Standard Colors           | Black (RAL9005), White (RAL9010);<br>Grey (RAL9006, available in specific regions) |
| Standard Finish           | Alodine 5200 surface treatment with powder coat paint, sand finish                 |
| Window Wiper              | Standard, long-life silicone wiper   |
| Heater                    | Standard   |
| Sunshield                 | Optional; sold separately  |

# **Dimensional Drawings**



### **Ordering information**

### MIC-612TIALB36N

PTZ, dual thermal/optical camera, NTSC, Black, 36x optical zoom, 320x240 thermal picture elements, 7.5 Hz thermal imager frame rate, 35 mm thermal lens. Order number MIC-612TIALB36N

### MIC-612TIALW36N

PTZ, dual thermal/optical camera, NTSC, White, 36x optical zoom, 320x240 thermal picture elements, 7.5 Hz thermal imager frame rate, 35 mm thermal lens. Order number MIC-612TIALW36N

### MIC-612TIALB36P

PTZ, dual thermal/optical camera, PAL, Black, 36x optical zoom, 320x256 thermal picture elements, 8.3 Hz thermal imager frame rate, 35 mm thermal lens. Order number MIC-612TIALB36P

### MIC-612TIALW36P

PTZ, dual thermal/optical camera, PAL, White, 36x optical zoom, 320x256 thermal picture elements, 8.3 Hz thermal imager frame rate, 35 mm thermal lens. Order number MIC-612TIALW36P

### MIC-612TIALG36P

PTZ, dual thermal/optical camera, PAL, Grey, 36x optical zoom, 320x256 thermal picture elements, 8.3 Hz thermal imager frame rate, 35 mm thermal lens. Order number MIC-612TIALB36P

### MIC-612TFALB36N

PTZ, dual thermal/optical camera, NTSC, Black, 36x optical zoom, 320x240 thermal picture elements, 30 Hz thermal imager frame rate, 35 mm thermal lens. Requires U.S. Department of Commerce export license--one license per customer--arranged prior to camera being built.

Order number MIC-612TFALB36N

### MIC-612TFALW36N

PTZ, dual thermal/optical camera, NTSC, White, 36x optical zoom, 320x240 thermal picture elements, 30 Hz thermal imager frame rate, 35 mm thermal lens. Requires U.S. Department of Commerce export license--one license per customer--arranged prior to camera being built.

Order number MIC-612TFALW36N

### MIC-612TFALD36N

PTZ, dual thermal/optical camera, NTSC, Sand, 36x optical zoom, 320x240 thermal picture elements, 30 Hz thermal imager frame rate, 35 mm thermal lens. Requires U.S. Department of Commerce export license--one license per customer--arranged prior to camera being built.

Order number MIC-612TFALG36N

### MIC-612TFALB36P

PTZ, dual thermal/optical camera, PAL, Black, 36x optical zoom, 320x256 thermal picture elements, 25 Hz thermal imager frame rate, 35 mm thermal lens. Requires U.S. Department of Commerce export license-one license per customer--arranged prior to camera being built.

Order number MIC-612TFALB36P

### MIC-612TFALW36P

PTZ, dual thermal/optical camera, PAL, White, 36x optical zoom, 320x256 thermal picture elements, 25 Hz thermal imager frame rate, 35 mm thermal lens. Requires U.S. Department of Commerce export license--one license per customer--arranged prior to camera being built.

Order number MIC-612TFALW36P

### MIC-612TFALG36P

PTZ, dual thermal/optical camera, PAL, Grey, 36x optical zoom, 320x256 thermal picture elements, 25 Hz thermal imager frame rate, 35 mm thermal lens. Requires U.S. Department of Commerce export license--one license per customer--arranged prior to camera being built.

Order number MIC-612TFALG36P

### MIC-612HIALB36N

PTZ, dual thermal/optical camera, NTSC, Black, 36x optical zoom, 640x480 thermal picture elements, 7.5 Hz thermal imager frame rate, 50 mm thermal lens. Order number MIC-612HIALB36N

## MIC-612HIALB36P

PTZ, dual thermal/optical camera, PAL, Black, 36x optical zoom, 640x512 thermal picture elements, 8.3 Hz thermal imager frame rate, 50 mm thermal lens. Order number MIC-612HIABL36P

### MIC-612HFALB36N

PTZ, dual thermal/optical camera, NTSC, Black, 36x optical zoom, 640x480 thermal picture elements, 30 Hz thermal imager frame rate, 50 mm thermal lens. Requires an export license--one license per customer-from the U.S. Department of State prior to camera being built.

Order number MIC-612HFALB36N

### MIC-612HFALB36P

PTZ, dual thermal/optical camera, PAL, Black, 36x optical zoom, 640x512 thermal picture elements, 25 Hz thermal imager frame rate, 50 mm thermal lens. Requires an export license--one license per customer-from the U.S. Department of State prior to camera being built.

Order number MIC-612HFALB36P

### Accessories

### MIC Thermal Cable 2M

2 meter (6.56 ft) composite cable with plug for power, data and video for MIC Series thermal cameras
Order number MIC-THERCBL-2M

### MIC Thermal Cable 10M

10 meter (32.81 ft) composite cable with plug for power, data and video for MIC Series thermal cameras Order number MIC-THERCBL-10M

#### MIC Thermal Cable 20M

20 meter (62.62 ft) composite cable with plug for power, data and video for MIC Series thermal cameras Order number MIC-THERCBL-20M

### MIC Thermal Cable 25M

25 meter (82.02 ft) composite cable with plug for power, data and video for MIC Series thermal cameras Order number MIC-THERCBL-25M

# MIC-24PSU-2 MIC Power Supply Unit, 24VAC, 50/60 Hz

 $24\ \text{VAC},\,50/60\ \text{Hz}$  power supply with two video outputs for MIC Series cameras.

Order number MIC-24PSU-2

# MIC-115PSU-2 MIC Power Supply Unit, 120VAC, 50/60

115 VAC, 50/60 Hz power supply with two video outputs for MIC Series cameras.
Order number MIC-115PSU-2

# MIC-240PSU-2 MIC Power Supply Unit, 230 VAC, 50/60 HZ

230 VAC, 50/60 Hz power supply with two video outputs for MIC Series cameras.

Order number MIC-240PSU-2

### **MIC IP Power Supply 24 VAC**

24 VAC, 50/60 Hz, IP-enabled power supply for MIC Series cameras

Order number MIC-IP-PS-24

### MIC IP Power Supply 115 VAC

115 VAC, 50/60 Hz, IP-enabled power supply for MIC Series cameras

Order number MIC-IP-PS-115

### MIC IP Power Supply 230 VAC

230 VAC, 50/60 Hz, IP-enabled power supply for MIC Series cameras

Order number MIC-IP-PS-230

### MIC-DCA-BD Deep Conduit Adapter, Black

Deep conduit adapter for 4 in. PCD base, black sand finish (RAL9005)

Order number MIC-DCA-BD

### MIC-DCA-WD Deep Conduit Adapter, White

Deep conduit adapter for 4 in. PCD base, white sand finish (RAL9010)

Order number MIC-DCA-WD

### MIC-DCA-GD Deep Conduit Adapter, Grey

Deep conduit adapter for 4 in. PCD base, grey sand finish (RAL 9006)

Order number MIC-DCA-GD

### MIC-SCA-BD Shallow Conduit Adapter, Black

Shallow conduit adapter for a MIC-WMB, a MIC-PMB, or a MIC-SPR, black sand finish (RAL9005) Order number MIC-SCA-BD

### MIC-SCA-WD Shallow Conduit Adapter, White

Shallow conduit adapter for a MIC-WMB, a MIC-PMB, or a MIC-SPR mount, white sand finish (RAL9010) Order number MIC-SCA-WD

### MIC-SCA-GD Shallow Conduit Adapter, Grey

Shallow conduit adapter for a MIC-WMB, a MIC-PMB, or a MIC-SPR, grey sand finish (RAL 9006) Order number MIC-SCA-GD

### MIC-SPR-BD Spreader Plate, Black

Aluminum spreader plate suitable for brickwork surface mounting, black sand finish (RAL9005) Order number MIC-SPR-BD

# MIC-SPR-WD Spreader Plate, White

Aluminum spreader plate suitable for brickwork surface mounting, white sand finish (RAL9010) Order number MIC-SPR-WD

### MIC-SPR-GD Spreader Plate, Grey

Aluminum spreader plate suitable for brickwork surface mounting, grey sand finish (RAL 9006) Order number MIC-SPR-GD

### MIC-CMB-BD Corner Mount Bracket, Black

Corner mount bracket, black sand finish (RAL9005) Order number MIC-CMB-BD

### MIC-CMB-WD Corner Mount Bracket, White

Corner mount bracket, white sand finish (RAL9010) Order number MIC-CMB-WD

### MIC-CMB-GD Corner Mount Bracket, Grey

Corner mount bracket, grey sand finish (RAL 9006) Order number **MIC-CMB-GD** 

### MIC-WMB-BD Wall Mount Bracket, Black

Wall mount bracket, black sand finish (RAL9005) Order number MIC-WMB-BD

### MIC-WMB-WD Wall Mount Bracket, White

Wall mount bracket, white sand finish (RAL9010) Order number MIC-WMB-WD

### MIC-WMB-GD Wall Mount Bracket, Grey

Wall mount bracket, grey sand finish (RAL9006) Order number **MIC-WMB-GD** 

# MIC-WMBULTRA Wall Mount Bracket, Light Stone RAL9006

Wall Mount Bracket, Light Stone (RAL9006) for MIC412ULTRA and MIC-612ALULTRA.

Order number MICWMBULTRA

### **MIC-PMB Pole Mount Bracket**

Pole mount bracket (includes 2 x 455 mm stainless steel banding straps for pole diameters 75 to 145 mm) Order number MIC-PMB

### **MIC-BP3 Biphase Converter**

Biphase converter for IR power supplies or non-IR power supplies without a free expansion slot available Order number MIC-BP3

### **MIC-BP4 Biphase Converter**

Biphase converter for non-IR versions of MIC series power supply units

Order number MIC-BP4

### MIC-516ALM Alarm Card

8 Input alarm card for MIC-516KBD Order number MIC-516ALM

### MIC-ALM Alarm and Washer Pump Drive Card

8 Input alarm and washer pump drive card for PSU (Not for IR PSU)

Order number MIC-ALM

### **MIC-WKT Washer Kit**

Washer kit for non infrared MIC models (includes washer pump drive card, washer nozzle and mounting brackets for wall and 4 in. PCD base)
Order number MIC-WKT

## HAC-WAS05-20 24 VAC Washer

24 VAC washer inst. 4M 25L Order number **HAC-WAS05-20** 

### HAC-WAS30-50 230 VAC Washer

230 VAC washer inst. 30M 25L Order number **HAC-WAS30-50** 

# MIC-412-RWAC Replacement Wiper Assembly for MIC412 and MIC612, Silver

Replacement silicone wiper assembly (single wiper blade and associated hardware) for MIC412 and MIC612 cameras: silver.

Order number MIC-412-RWAC

# MIC-412-RWAB Replacement Wiper Assembly for MIC412 and MIC612, Black

Replacement silicone wiper assembly (single wiper blade and associated hardware) for MIC412 and MIC612 cameras; black.

Order number MIC-412-RWAB

### MIC412SUNSHIELD Sunshield Kit for MIC412, White

Sunshield kit for the MIC412 cameras; white.

Order number MIC412SUNSHIELD

### VG4-SFPSCKT Fiber Optic Ethernet Media Converter Kit

Ethernet media converter video transmitter/data receiver fiber optic kit
Order number VG4-SFPSCKT

### **Software Options**

### **VP-CFGSFT Configuration Tool for Imaging Devices**

Camera configuration software for use with Bilinx cameras

Order number VP-CFGSFT

### Represented by:

# Americas:

Americas: Bosch Security Systems, Inc. 130 Perinton Parkway Fairport, New York, 14450, USA Phone: +1 800 289 0096 Fax: +1 585 223 9180 security.sales@us.bosch.com www.boschsecurity.us

# Europe, Middle East, Africa:

Bosch Security Systems B.V. P.O. Box 80002 P.O. Box 80002 5617 BA Eindhoven, The Netherlands Phone: + 31 40 2577 284 Fax: +31 40 2577 330 emea.securitysystems@bosch.com www.boschsecurity.com

### Asia-Pacific:

Asia-Pacific:
Robert Bosch (SEA) Pte Ltd, Security
Systems
11 Bishan Street 21
Singapore 573943
Phone: +65 6571 2808
Fax: +65 6571 2699
apr.securitysystems@bosch.com
www.boschsecurity.asia

### China:

China:
Bosch (Shanghai) Security Systems Ltd.
201 Building, No. 333 Fuquan Road
North IBP
Changning District, Shanghai
200335 China
Phone +86 21 22181111
Fax: +86 21 22182398 www.boschsecurity.com.cn

### America Latina:

America Latina:
Robert Bosch Ltda Security Systems Division
Via Anhanguera, Km 98
CEP 13065-900
Campinas, Sao Paulo, Brazil
Phone: +55 19 2103 2860
Fax: +55 19 2103 2862
al.securitysystems@bosch.com
www.boschsecurity.com