Sarix® TI Series Thermal IP Cameras

IP AND ANALOG THERMAL CAMERA WITH INTEGRATED FIXED ENCLOSURE

Product Features

- Uncooled, Sun-Safe, Amorphous Silicon Microbolometer
- Long Wave Infrared (LWIR)
- IP and Analog Capability
- 640 x 480, 384 x 288, or 160 x 120 Resolution Options
- 17 μm Pixel Size (640 x 480 model)
- 25 µm Pixel Size (384 x 288 and 160 x 120 models)
- Sensitivity Below NETD <50 mK at f/1.0
- 24 VAC/24 VDC
- H.264 and MJPEG Compression
- Up to 2 Simultaneous Video Streams
- Built-in Analytics
- · Multiple Lens Options
- Designed for Maximum Environmental Protection
- Compact, Lightweight Aluminum Construction

Camera

The Sarix® TI Series Fixed Thermal IP Camera is an advanced thermal imaging system designed for easy integration into any new or existing video security application. The system is designed to provide detection, recognition, and identification of people and vehicles in any lighting condition, including complete darkness. Every Sarix TI Series features IP or analog outputs in the same package and an integrated environmentally protected IP66 rated enclosure. Additionally, when used in an IP system, the Sarix TI Series features a full suite of designed-for-thermal analytics.

At the core of the **Sarix TI Series** is an uncooled sun-safe microbolometer, long-wavelength infrared (LWIR) camera that delivers up to 640 x 480 thermal video. These cameras feature an amorphous silicon detector, which has lower fixed pattern noise and a more uniform response than vanadium oxide detectors, while still maintaining high resolution and sensitivity when exposed directly to the sun during normal daylight hours.

The **Sarix TI Series** provides outstanding sensitivity below 50 mK at f/1.0. It is capable of multiple display formats, including white hot, black hot, and color signatures. The **Sarix TI Series** is available with multiple lens configurations for effective deployment in a wide range of applications.



- Meets NEMA Type 4X and IP66 Standards
- · Complete with Sun Shroud and Heater/Defroster

The **Sarix TI Series** is available in 640×480 , 384×288 , or 160×120 resolution formats. The fixed camera has an input voltage of 24 VAC or 24 VDC.

In IP installations, the **Sarix TI Series** can support two simultaneous video streams. The two streams can be compressed in MJPEG and H.264 formats across several resolution configurations. The streams can be configured to a variety of frame rates, bit rates, and group of pictures (GOP) structures for additional bandwidth administration. When used in analog installations, the **Sarix TI Series** supports analog video output.

The powder-coated aluminum enclosure makes the **Sarix TI Series** ideal for either indoor or outdoor applications. The system has a sustained operating temperature range of -40° to 50° C (-40° to 122° F). A built-in heater/defroster and sun shroud are standard features on the **Sarix TI Series**.

Built-in Analytics

Pelco® Analytics enhance the flexibility and performance of the **Sarix TI Series** when used in an IP video system. Pelco Analytics are easy to configure for alarm notification when used with Endura® or a third-party system that supports Pelco's Analytics API system.

Web Interface

The **Sarix TI Series** uses a standard Web browser for powerful remote setup and administration.





TECHNICAL SPECIFICATIONS

PELCO ANALYTICS

The Sarix TI Series includes five user-configurable behaviors. The camera is capable of running up to three behaviors simultaneously; although, the number of behaviors is limited to the available processing power of the camera and the type of analytic being used.

Note: Available processing power is determined by the settings for compression standards, resolution, image rate, bit rate, and analytic configuration. For each behavior, you can create several custom profiles that contain different camera settings. With these profiles, you can set up different scenarios for the behavior, which will automatically detect and trigger alarms when specific activity is detected.

Pelco Analytics are configured and enabled using a standard Web browser, and Pelco behaviors are compatible with Endura® or a third-party system that supports Pelco's Analytics API system. Multiple Pelco analytics can be scheduled to work during a certain time or condition. For example, during the day, a camera can be configured with Object Counting to count the number of people that enter a lobby door. At night, the operator can change the profile to Camera Sabotage to trigger an alarm if a camera is moved or obstructed. Each suite includes the following behaviors:

- Adaptive Motion: Detects and tracks objects that enter a scene and then triggers an alarm when the objects enter a user-defined zone or cross a trip wire. This behavior is primarily used in outdoor environments with light traffic to reduce the number of false alarms caused by environmental changes.
- Camera Sabotage: Detects contrast changes in the field of view. An alarm is triggered if the lens is obstructed with spray paint, a cloth, or covered with a lens cap. Any unauthorized repositioning of the camera also triggers an alarm.
- Loitering Detection: Identifies when people or vehicles remain in a
 defined zone longer than the user-defined time allows. This behavior is
 effective in real-time notification of suspicious behavior around ATMs,
 stairwells, and school grounds.
- Object Counting: Counts the number of objects that enter a defined zone
 or cross a trip wire. This behavior might be used to count the number of
 people at a store entrance/exit or inside a store where the traffic is light.
 This behavior is based on tracking and does not count people in a
 crowded setting.
- Stopped Vehicle: Detects vehicles stopped near a sensitive area longer than the user-defined time allows. This behavior is ideal for airport curbside drop-offs, parking enforcement, suspicious parking, traffic lane breakdowns, and vehicles waiting at gates.

THERMAL CAMERA/OPTICS

Detector Sun-safe, uncooled microbolometer,

amorphous silicon

Array Format 640 x 480 (VGA), 384 x 288 (QVGA),

or 160 x 120

Pixel Size

640 x 480 17 μm 384 x 288, 160 x 120 25 μm

Effective Resolution 307,200 (640 x 480); 110,592 (384 x 288);

19,200 (160 x 120)

Spectral Response 7.5 to 13.5 µm, LWIR

Normalization Source Internal shutter (offset only), 0.3 second video

freeze during shutter

Temporal NETD 50 mK at f/1.0 (QVGA)

Display Formats White hot, black hot, and color signatures

LENS

640 x 480 Resolution				
Lens (mm)	F-Number (f)	Field of View (H/V/D)		
14.25	1.3	44° x 33° x 54°		
35	1.4	18° x 13° x 22°		
50	1.7	12° x 9° x 15°		
100	2.0	6° x 5° x 8°		
384 x 288 Resolution				
14.25	1.3	39° x 29° x 48°		
35	1.4	16° x 12° x 19°		
50	1.7	11° x 8° x 14°		
100	2.0	6° x 4° x 7°		
160 x 120 Resolution				
6.30	1.0	55° x 41° x 68°		

VIDEO

IP/NETWORK

Video Encoding H.264 High, Main, or Base profiles and

MJPEG

Video Streams Up to 2 simultaneous streams; the second

stream is variable based on the setup of the

primary stream

Frame Rate* Up to 30, 25, 24, 15, 12.5, 12, 10, 8, 7.5, 6, 5,

4, 3, 2.5, 2, 1 (dependent upon stream

configuration)

Available Resolutions 640 x 480, 384 x 288, and 160 x 120

Supported Protocols TCP/IP, UDP/IP (Unicast, Multicast IGMP), UPnP, DNS, DHCP, RTP, RTSP, NTP, IPv4, SNMP,

QoS, HTTP, HTTPS, LDAP (client), SSH, SSL,

SMTP, FTP, and 802.1x (EAP)

Users

Unicast Up to 20 simultaneous users depending on

resolution settings (2 guaranteed streams)

Multicast Unlimited users H.264

Security Access Password protected

Software Interface Web browser view and setup
Pelco System Integration Endura 2.0 (or later) Digital Sentry® 4.2

(or later)

ANALOG

Video/Coaxitron Port 75 ohms, unbalanced

Video Modes NTSC or PAL, concurrent with digital

streaming video

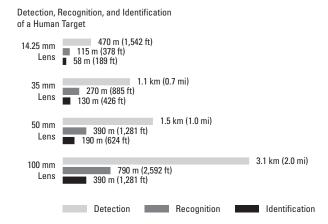
Video Level 1 Vp-p normal, 1.2 Vp-p hot

^{*}Some models are limited to 8.33 ips to comply with US government export control regulations.


TECHNICAL SPECIFICATIONS

RANGE PERFORMANCE*

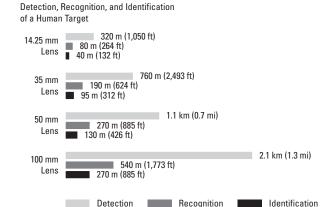
640 x 480




Detection, Recognition, and Identification of a Vehicle Target (2.3 m critical dimension)




384 x 288



Detection, Recognition, and Identification of a Vehicle Target (2.3 m critical dimension)



160 x 120



Detection, Recognition, and Identification of a Vehicle Target (2.3 m critical dimension)



^{*}Range performance can vary based on camera setup, user experience, environmental conditions, and display type used. Calculations are based on 2°C difference, 50 percent probability of target detection, and 0.85/km atmospheric attenuation factor.

MODELS*

Lens	Format	Resolution		
		640 x 480	384 x 288	160 x 120
6.30 mm	NTSC	_	_	TI106
	PAL	_	_	TI106-X
14.25 mm	NTSC	TI614	TI314	_
	PAL	TI614-X	TI314-X	_
	PAL, 8.33 ips	TI614-X1	TI314-X1	_
35 mm	NTSC	TI635	TI335	_
	PAL	TI635-X	TI335-X	_
	PAL, 8.33 ips	TI635-X1	TI335-X1	_
50 mm	NTSC	TI650	TI350	_
	PAL	TI650-X	TI350-X	_
	PAL, 8.33 ips	TI650-X1	TI350-X1	_
100 mm	NTSC	TI6100	TI3100	_
	PAL	TI6100-X	TI3100-X	_
	PAL, 8.33 ips	TI6100-X1	TI3100-X1	_

^{*}Some models may be subject to US government export control regulations.

ELECTRICAL

Port RJ-45 connector for 100Base-TX, auto

MDI/MDI-X

Cabling Type Cat5 or better for 100Base-TX

Power Input 24 VAC or 24 VDC

Input Voltage Range ±10%

Power Consumption <u>Lens (mm)</u> <u>Power</u>

24 VAC 6.30, 14.25, 30, 50; 1.50 A, 36 VA (27 W); 100 2.75 A, 66 VA (57 W) 24 VDC 6.30, 14.25, 30, 50; 1.10 A (27 W);

4 VDC 6.30, 14.25, 30, 50; 1.10 A (27 W); 100 2.40 A (57 W)

Current Consumption <750 mA nominal; <1.2 A maximum Local Storage Micro SD

Alarm Input 10 VDC maximum, 5 mA maximum
Alarm Output 0 to 15 VDC maximum, 75 mA maximum

MECHANICAL

Latching 2 captivated Torx[™] screws

Face Plate 2 Torx screws

Cable Entry 2 adjustable 0.5-inch NPT liquid-tight glands

GENERAL

Construction Aluminum

Finish Gray polyester powder coat

Environment Indoor/outdoor

Operating Temperature -40° to 50° C (-40° to 122° F) Storage Temperature -40° to 60° C (-40° to 140° F)

RECOMMENDED MOUNTS

Ceiling/Pedestal

EM1009U, EM1015U Medium duty ceiling/pedestal mount

Wall

EM1450 Light duty wall mount
EM1900U Medium duty wall mount

Pipe/Pole

EM1109 Medium duty pedestal mount for horizontal or

vertical pipe/pole applications

EM2000 Medium duty mount for vertical applications

RECOMMENDED POWER SUPPLIES

WCS1-4 Outdoor camera power supply,

100/120/240 VAC input; one 24/26/28 VAC output; total current capacity of 4 A (100 VA)

WCS4-20 Outdoor multiple camera power supply,

120/240 VAC input; four fused 24/28 VAC outputs; total current capacity of 20 A

(480 VA)

CERTIFICATIONS/RATINGS/PATENTS†

- CE, Class A
- FCC, Class A
- UL Listed
- C-Tick
- Meets NEMA Type 4 and IP66 standards
- · Patents are pending
- Shock and Vibration, Meets NEMA TS 2; IEC613736-8, -9, -10

[†]As of the date of this publication, all certifications are pending. Please consult the factory, our Web site at *www.pelco.com*, or the most recent B.O.S.S.® update for the current status of certifications.

